

owned land

#### **Procedure**

Title:

**Environmental Procedure:** 

Unique identifier:

32-247

Procedure for vegetation clearance and maintenance within overhead powerline servitudes and on Eskom Document type:

**EPC** 

Revision:

0

Effective date:

September 2007

Total pages:

14

Revision date:

May 2010

COMPILED BY

FUNCTIONAL RESP.

SUPPORTED BY

AUTHORISED BY

Dr'Steve Lennon

and Task TeamD ⊾u¢as

Chair ELC

**Wendy Poulton General Manager** 

Managing Director Corporate Sustainability **Corporate Services** 

Division

Note: This document should be read in conjunction with the Eskom Environmental Procedure, EPC 32-96

This document has been seen and accepted by the ELC and the ELC Land Task Team and it is duly supported by the General Manager: Corporate Sustainability (SHE) and authorised by Managing Director: Corporate Division.

#### **Contents**

	Page
1 Introduction	2
3 Supporting Clauses	6
4 Authorisations	8
5 Revisions	8
6 Development team	8
Annexes	
Annex A (9) Information required and the compilation of the scope of works for all vegetation clearing of powerline servitude routes	9
Annex B Sketch plan for vegetation clearing specifications	10
Annex C Vegetation clearing requirements for power lines	13
Annex D Servitude widths and clearances	14

tr/format 10May07/voting 25May07/EDC ISO formatted Aug07 (01).

Environmental Procedure:

Procedure for vegetation clearance and
maintenance within overhead powerline servitudes
and on Eskom owned land

Unique identifier:
Revision:

0
2 of 14

#### 1 Introduction

Vegetation management within powerline servitudes has financial, social and environmental implications. Maintenance of vegetation needs to be done as economically as possible, without causing unnecessary environmental damage and without impacting on the rights and requirements of the landowner and other interested and affected parties.

This part of the Environmental Procedure covers vegetation management in servitudes, looking at general requirements, servitude widths, and offers examples of sketch plans to assist in the development of Scopes of Work for servitude management. The standard sets out the manner in which all initial powerline route clearing, and any subsequent vegetation maintenance is to be performed under Eskom powerlines. It sets the minimum standards for vegetation clearing and maintenance of all powerline routes and indicates Eskom's rights and responsibilities

The main Eskom Environmental Procedure, EPC 32-96 should be consulted for all elements relating to the scope, nominative references, etc.

Note: that all vegetation management within commercial forestry areas shall be done in terms of the Timber Growers Agreement, the MAINTENANCE AND MANAGEMENT AGREEMENT IN FOREST PLANTATION AREAS AND SERVITUDE AREAS. This document has however not been accepted by all foresters, but can be used as a guideline for future agreements.

#### 2 Document Content - Requirements

# 2.1 General requirements for all vegetation clearing of powerline servitude routes

The objective of powerline route vegetation maintenance is to ensure the safe mechanical and electrical operation of the powerline and to meet Eskom's legal, business social and environmental obligations.

Trees growing to a height in excess of the horizontal distance of that tree from the nearest conductor which are identified as a risk to safe operation of the powerline shall be treated and prevented from growing in such a manner as to endanger the line should they fall.

All vegetation posing a risk to the line or preventing access for maintenance purposes shall be managed.

In terms of the Occupational Health and Safety Act, 1993 (Act 85 of 1993), "The supplier, or user of powerlines shall control vegetation in order to prevent it from encroaching on the minimum safety clearances of the power lines and the owner of the vegetation shall permit such control".

The scope of works and requirements for vegetation clearing shall be determined in accordance with the procedure set out in the Annexes.

Vegetation clearing for new powerlines and existing powerlines shall be carried out in accordance with the standards set out in this document.

All vegetation clearing that is to take place within a forest plantation shall conform to the Commercial Timber Growers Guideline: Maintenance and Management Agreement in Forest Plantation Areas and Servitude Areas between Eskom and Commercial Timber Growers.

It is recommended that a minimum rolling three (3) year vegetation management programme be promoted per power line or feeder as part of the Management Programme. This will allow effective identification, management and follow up of problematic vegetation.

Unique identifier: 32-247
Revision: 0
Page: 3 of 14

In terms of Eskom's servitude agreement, Eskom (or its appointed contractor) has the right to enter and be upon the property at any time whether it to be to perform work on the property itself, or to gain access to any adjacent property. However, Eskom will notify the owner of any intention to enter the property to cut trees and vegetation and will take reasonable measures to inform the land owner of Eskom's intent to cut vegetation on the property. Proof of the consultation must be kept.

In order to assist with access, Eskom may erect gates in consultation with the property owner. Under no circumstances shall access be gained by cutting or "dropping" fences. All gates shall be left closed and the Eskom servitude gates shall be securely locked at all times.

### 2.2 Indigenous Vegetation

Various species of indigenous vegetation are protected by law in terms of which is necessary to obtain a permit from the relevant authority, in order to cut them. The responsibility for obtaining the permit shall remain with Eskom, unless allocated to the Contractor in terms of a formal contract. Eskom however remains accountable. The latest list of National protected trees is available off SHE Web, but it must be realised that provincial legislation has specific requirements in terms of protected species. These can be accessed off the Legal Register, and should be referred to in the line EMP.

Where there is any doubt as to whether a plant species is protected or not, the Department of Water Affairs and Forestry, or the local Eskom environmental practitioner in the area shall be consulted.

Indigenous vegetation which does not interfere with the safe operation of the power line should be left undisturbed.

Vegetation should be trimmed where it is likely that it intrudes on the minimum vegetation clearance distance, (MVCD) or will intrude on this distance before the next scheduled clearance. (Usually three (3) years). (See Annex B). The MVCD is determined from GNR 1593 of 12 August 1988, Electrical machinery regulations. The distance "To buildings, poles and structures not forming part of powerlines" is used as the guide. As a rule of thumb indigenous trees and shrubs will grow at approximately one (1) metre per year under good conditions. The MVC can be reduced in sensitive systems or where aesthetic considerations need to be addressed. This should be detailed in the EMP.

#### 2.3 Alien Vegetation

Alien vegetation in servitudes shall be managed in terms of the Regulation GNR.1048 of 25 May 1984 (as amended) issued in terms of the Conservation of Agricultural Resources Act, Act 43 of 1983. In Terms of these regulations, Eskom shall "control" i.e. to combat category 1, 2 and 3 plants to the extent necessary to prevent or to contain the occurrence, establishment, growth, multiplication, propagation, regeneration and spreading such plants within servitude areas or land owned by Eskom.

On servitudes not owned by Eskom, "Control" should be focused on those species impacting on the electrical infrastructure or hindering access to the infrastructure, as well as those species present in the area as a direct result of the development or management of the infrastructure. This could be as a result of seeds having been brought onto the site during construction or operation of the line or infrastructure, or associated disturbance of soil resulting in the germination of alien vegetation.

On sites owned by Eskom, all vegetation proclaimed in terms of the Regulation shall be subject to control in terms of legislation.

Unique identifier: 32-247 Revision:

4 of 14 Page:

Control programmes should be included as part on the Environmental Management Plans, and will need to be area and species specific. Due to the nature of alien vegetation, this programme implementation may need to be more frequent than the three year interval recommended for indigenous vegetation. Alien vegetation can grow at rates significantly faster than 1 (one) metre per year.

Care must be taken to ensure alien vegetation is not spread as a result of vegetation management processes through the transport of seeds or other vegetative material from one site to

#### 2.4 Fire Risk

High levels of biomass below a powerline may lead to increased risk of flash over during fires. Annual fire management programmes will need to be implemented to manage the risk appropriately, and it may be necessary to remove all trees and shrubs below a line.

Branches and other debris resulting from pruning processes should not be left below conductors, or in areas where it will pose a risk to infrastructure.

Debris shall not be burnt under any circumstances.

Fires shall not be made for the purpose of chasing or disturbing indigenous fauna.

#### 2.5 Herbicide use

The use of herbicides shall be in compliance with the terms and conditions of The Fertilisers, Farm Feeds, Agricultural Remedies and Stock Remedies Act, 1947 (Act 36 of 1947).

In terms of the above Act, only a registered pest control operator may apply herbicides on a commercial basis. All commercial application of herbicides shall be carried out under the supervision of a registered pest control operator. The following was agreed with the Registrar in August 2005.

When Eskom applies herbicides on Eskom owned property, (or substations under the control of Eskom) then Eskom employees may do this provided they have been appropriately trained and that responsibility is taken for this work. Therefore no need for the person to be registered as a PCO, or working under the supervision of a PCO.

When Eskom applies herbicides on its own powerline servitudes, or land not owned by Eskom, then its own employees may not undertake this unless they are registered as a PCO. When contractors are appointed to undertake this, this work must be undertaken by a PCO, or under the direct supervision (meaning the PCO must be on-site) of a PCO.

In cases when Eskom's Vegetation Management, who are Eskom staff, are "contracted" by an Eskom Division to apply herbicides on servitudes, then they must undertake this under the "management" of a registered PCO. There is no need for a PCO to be on-site at all times in this particular case.

A daily register shall be kept of all relevant details of herbicide usage as stipulated in Act 36 of 1947.

Environmental Procedure:

Procedure for vegetation clearance and
maintenance within overhead powerline servitudes
and on Eskom owned land

Unique identifier:
Revision:
Page:

## 2.6 Responsibilities on Site

The Eskom or contractor shall as a minimum<sup>1</sup>:

remain on all existing roads and tracks and within the servitude area and not deviate there from:

32-247

5 of 14

keep Eskom gates locked and leave property owners' gates as found;

not interfere with the property owners' activities;

request permission for the use of water;

provide appropriate toilet facilities;

not make fires:

not litter;

not drop fences;

not collect firewood without consent; and

Not disturb or remove stones/rock from the site (e.g. archaeological and heritage sites).

Additional line specific requirements may be listed in the line EMP.

On completion of the work, land owners shall sign-off that work was completed to their satisfaction.

#### 2.7 General

- a) Deep valleys and environmentally sensitive areas that restrict vehicle access, or legally protected areas, shall not be cleared of vegetation provided that the vegetation poses no threat to the safe operation and reliability of the powerline. In the case of the construction of new powerlines, a one (1) metre "trace-line" may be cut through the vegetation for stringing purposes only and no vehicle access shall be allowed along the cleared "trace-line". Alternative methods of stringing across inaccessible valleys should however be considered.
- b) Measures to prevent soil erosion shall be implemented at all times. Road construction may only be undertaken following agreement of authorities, and
- c) rivers, watercourses and other water bodies shall be kept clear of felled trees, vegetation cuttings and debris. The integrity of riverbanks shall be maintained by only trimming parts of trees directly affecting the safe operation of the power line.
- d) Aesthetic consideration shall be taken into account, especially where powerlines cross major roads and rivers, or enter dense vegetation, or woodlands.
- e) Trees, shrubs, grass, natural features and topsoil, which are not removed during the vegetation control operations, shall be protected from damage during operation of the powerline. Disturbance of the surface of the earth shall only be allowed for access purposes.
- f) It shall be ascertained from the property owners concerned whether they wish to retain the cut vegetation. If not, it shall be removed, or disposed of in an appropriate manner to the satisfaction of the owner. Burning shall not be permitted under any circumstance.

<sup>&</sup>lt;sup>1</sup> Additional requirements may be placed on Eskom or contractors operating in areas proclaimed under the NEMA: Protected Areas Act. It is the responsibility of the contractor to identify and comply with these or other requirements.

Unique identifier: **32-247** Revision: **0** 

Page: 6 of 14

## 3 Supporting Clauses

## **Index of Supporting Clauses**

3.1	Scope	6
3.2	Normative/Informative References	6
3.3	Definitions	7
3.4	Abbreviations	7
3.5	Roles and Responsibilities	7
3.6	Implementation Date	7
3.7	Process Monitoring	7
3.6	Related Documents	7

## 3.1 Scope

This procures follows the scope of the Eskom Environmental Procedure

#### 3.1.1 Purpose

The purpose of the procedure is to set general requirements for initial powerline route clearing and any subsequent vegetation maintenance performed under Eskom powerlines.

#### 3.1.2 Applicability

This document shall apply throughout Eskom, its divisions' subsidiaries, and entities in which Eskom has a controlling interest or significant influence, including identified contractors, suppliers and service providers, and customers to Eskom and Eskom subsidiaries where significant impacts and risks may occur.

#### 3.2 Normative/Informative References

The following documents contain provisions that, through reference in the text, constitute requirements of this procedure. Latest versions apply.

In addition to documents mentioned in the Eskom Environmental Procedure, the following documents may have relevance.

Commercial Timber Growers Guideline for: Maintenance and management agreement in forest plantation areas and servitude areas (available from Eskom's Legal Department)

### 3.2.1 Normative

Refer 3.2

#### 3.2.2 Informative

Refer 3.2

Environmental Procedure:

Procedure for vegetation clearance and
maintenance within overhead powerline servitudes
and on Eskom owned land

Unique identifier:
Revision:

0
7 of 14

#### 3.3 Definitions

For general definitions, refer to the Environmental Procedure: Definitions specific to this document are repeated below

- **3.3.1** Commercial timber growers: Timber growers, both individually or as represented by the Forest Owners Association, South African Wattle Growers Union or the South African Timber Growers Association and their personnel. (Commercial Timber Growers Guideline)
- **3.3.2** Plantation: Any trees planted and managed by commercial timber growers for commercial purposes.(Commercial Timber Growers Guideline)

#### 3.4 Abbreviations

**3.4.1 EIA:** Environmental impact assessment

3.4.2 ELC: Environmental Liaison Committee

**3.4.3 EMP:** Environmental Management Programme

3.4.4 kV: kilovolt

**3.4.5 MVCD:** Minimum Vegetation Clearance Distance

**3.4.6 NEMA**: Environmental Management Programme

**3.5.7 ORHVS:** Operating regulations for high-voltage systems

3.4.8 PCO: Pest Control Officer

**3.4.9 SHE:** Safety, Health, and Environment

#### 3.5 Roles and Responsibilities

Refer 2.6

#### 3.6 Implementation Date

Implementation date: August 2007.

### 3.7 Process Monitoring

A monitoring process to determine the effectiveness of this procedure will be developed separately.

#### 3.6 Related Documents

In addition to documents mentioned in the Eskom Environmental Procedure, the following documents may have relevance.

SCSASAAZ9: Rev.0, Clearing and maintenance of servitude routes

CO/P 015: Rev.0, Servitude corridor bush clearing and maintenance procedure

CD/P 070, Pruning and cutting of trees near energised power lines

OPR 6204: Rev.0, Operating regulations for high-voltage systems (ORHVS)

Environmental Procedure:

Procedure for vegetation clearance and
maintenance within overhead powerline servitudes
and on Eskom owned land

Unique identifier:
Revision:

0
Page:
8 of 14

## 4 Authorisations

This document has been seen and accepted by:

Name	Designation
PJ Maroga	Chief Executive
B Nqwababa	Finance Director
ME Letlape	Managing Director (Human Resources Division)
EN Matya	Managing Director (Generation & Generation Primary Energy)
E Johnson	Managing Director (Systems Operations & Planning)
MM Ntsokolo	Managing Director (Transmission Division)
JA Dladla	Managing Director (in the office of the Chief Executive)
Dr SJ Lennon	Managing Director (Corporate Services Division)
BA Dames	Managing Director (Enterprises Division)
A Noah	Managing Director (Distribution Division)

## 5 Revisions

Date	Rev.	Remarks
Dec 2005	0	Totally in terms of policy review process
August 2007	0	EDC ISO formatted

## 6 Development team

ELC

Unique identifier: 32-247 Revision: 0

Page: 9 of 14

## Annex A

(informative)

# Information required and the compilation of the scope of works for all vegetation clearing of powerline servitude routes

#### Information required for the successful execution of the vegetation management plan

The following information about the powerline shall be collected. This information could be available in the line EMP, but may be requested to be collected by the contractor. If this is the case, this information should be made available to Eskom and added to the line EMP at the completion of the contract.

No.	Item	
1	Map of powerline route (either a 1:50,000 map with annotated powerlines, route plan)	
2	Schedule of land owners.	
3	Fire risk assessment	
4	List and location of protected plants and declared weeds along route	
6	Herbicide register	
	Aesthetic considerations impacting on the MVCD	
9	Sensitive environmental areas (e.g. wet lands, private game farms, nature reserves, national parks, natural heritage sites, archaeological / historical sites, endangered / protected species {fauna & flora} forest plantations, cultivated lands, indigenous forests etc.)	

All this required information should be collected before proceeding further.

Have all the problems associated with vegetation clearing on the specific powerline route been identified?

- a) The existing or potential problem areas shall be indicated in the scope of works as determined by Eskom.
- b) For each action required, detailed specifications shall be drawn up including:
  - 1) The site to be cleared (a description of the property and powerline).
  - 2) The area to be cleared (the width to be cleared under powerline, access road, servitude width and the area around structures).
  - 3) The height to be cleared (for cutting of grass and reeds, access road, strip under powerline, servitude width as well as trimming of trees).
  - 4) Other requirements (property owners' special requirements)
  - 5) Removal of vegetation (requirements for the removal or chipping or cutting-up and stacking of the cut vegetation).
  - 6) Timing (when vegetation clearing is to take place i.e. time of year, day and time if required).
  - 7) Notification (all land owners/users shall be notified and their consent obtained before entering property to carry out vegetation clearing, and any other special requirements).
- c) All information collated by the contractor should be made available to Eskom for inclusion in the EMP.

Unique identifier: 32-247
Revision: 0
Page: 10 of 14

# Annex B (informative)

## Sketch plan for vegetation clearing specifications

## B.1 Sketch plan for vegetation clearing along powerline servitude

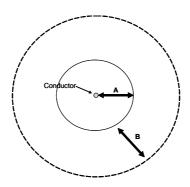


Figure 1: Minimum Vegetation Clearance Distance M VCD

#### Where:

- A = MVCD Minimum Vegetation Clearance Distance (Minimum Clearance to buildings, poles and structures, GNR.1593 of 12 August 1988: Electrical machinery regulations See annex D2)
- B = Projected tree growth before next scheduled clearing

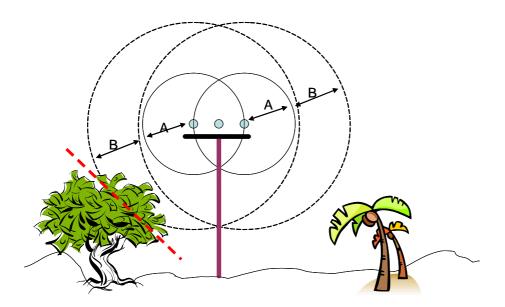


Figure 2: Low Voltage Lines

Trimming should take place along dotted line.

Unique identifier: 32-247
Revision: 0
Page: 11 of 14

# Annex B (continued)

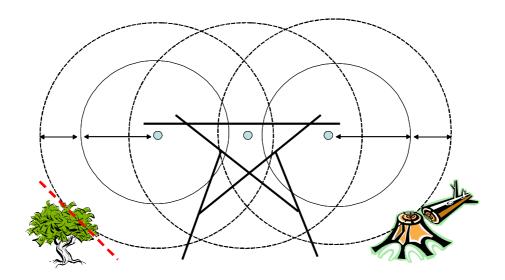


Figure 3: Mid Voltage Lines

Trimming requirements on dotted lines.




Figure 4: High Voltage lines

Note: Servitude directly under lines is cleared to reduce biomass build-up and reduce fire risk.

Unique identifier: 32-247
Revision: 0

Page: **12 of 14** 

## Annex B (concluded)

## B.2 Example of vegetation clearance for a self supporting structure

Clear all vegetation within proposed / existing tower and stay positions and within a maximum (depending on the tower type and voltage) radius of 5 m around the position, including de-stumping / cutting stumps to ground level, treating with a herbicide and re-compaction of soil.

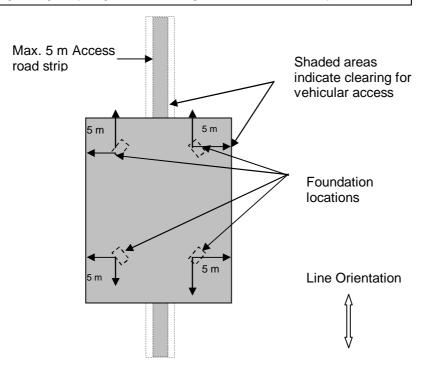


Figure 5: Vegetation clearance for a self supporting structure

#### **B.3 High Risk Trees**

Trees growing to a height in excess of the horizontal distance of that tree from the nearest conductor which are identified as a risk to safe operation of the powerline shall be treated and prevented from growing in such a manner as to endanger the line should they fall.

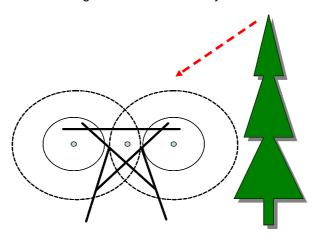


Figure 6: Projected growth before next cutting

Above tree is out of the MVCD, and the projected growth before the next cutting, but still poses a threat to the line should it fall

Unique identifier: 32-247
Revision: 0

Page: 13 of 14

# Annex C (informative)

## Vegetation clearing requirements for power lines

a) The minimum standards to be used for vegetation clearing for new and existing powerline construction or maintenance are listed in the table below. These specifications shall be used in conjunction with the EMP that arises from the EIA.

Item	Standard	Follow up
Centre line of proposed powerline	Specification for width of vegetation clearance on new lines (above 33kV) shall be determined based on the EIA and EMP.	Re-growth shall be cut within 50 mm of the ground and/or treated
	New power line 33kV and below an 8 metre (or as determined per site) wide strip of identified vegetation along the centre line should be cleared.	with herbicide as necessary.
	If Required, 5 meter wide strip to be cut close to the ground (50 mm) for access purposes.	
Inaccessible valleys (trace line)	If no other alternative, clear a 1 metre strip for access by foot, only for the pulling of a pilot wire by hand, or make use of a helicopter, or other technique, to fly line across.	Vegetation not to be disturbed after initial clearing – vegetation to re-grow.
Tower position and support/stay wire position	Clear all vegetation within proposed tower position and within a maximum (depending on the tower type and voltage) radius of 5 m around the position, including de-stumping /cutting stumps to ground level, treating with an herbicide and re-compaction of soil.	Re-growth to be cut at ground level and treated with herbicide as necessary.
Indigenous vegetation within servitude area (outside of the	Selective trimming or cutting down of those identified plants interfering or posing a threat to the integrity of the powerline.	Selective trimming
maximum 8 m strip)	See Annex B and D relating to MVCDs (minimum vegetation clearance distances)	
Alien species (Declared Weeds ito CARA Reg 229) within servitude area (outside of the maximum 8 m strip)	Control programme to be implemented as per above procedure. Trimming need not be selective.	Cut and treat with appropriate herbicide.

Unique identifier: **32-247** Revision: **0** 

Page: **14 of 14** 

Annex D (informative)

### Servitude widths and clearances

### **D.1 General Servitude Widths**

Maximum voltage	Servitude building restriction widths (measured from the centre line of the powerline) *
11 kV	9 m to 11 m
22 kV	11 m
88 kV	11 m
132 kV	15,5 m
275 kV	22 m to 23,5 m
400 kV	23,5 m to 27,5 m
765 kV	40 m
533 kV (d.c.)	15 m
Cross rope suspension	27,5 m

<sup>\*</sup> Refer to the powerline deed of servitude or other agreement for the exact dimension of the powerline servitude width in question. The blow out of the conductor must be taken into consideration.

### **D.2 Clearance distances**

See document GNR.1593 of 12 August 1988: Electrical machinery regulations or its latest version.